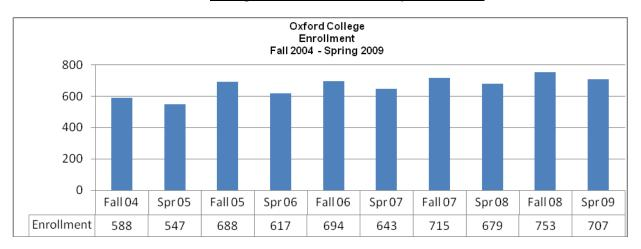
I. Summary

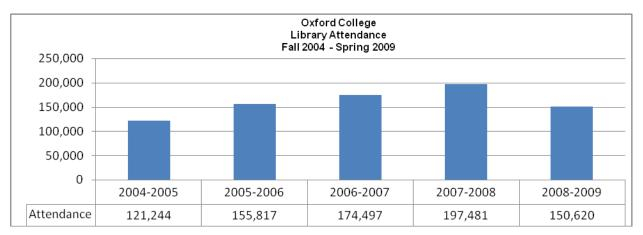
	<u></u>		
		<u> 2008 – 2009</u>	<u>+/-%</u>
>	Library Attendance	150,620	-24%
			4407
	Library Class Instruction	73	-11%
>	Research Consultations (RPC) (Dramatic increase occurred because of clarification of our defin	751 ition of RPC's)	+378%
>	Reference Questions (Because of amended research consultation definitions, we saw reference question category. We realized we were actually doing with these students instead of just answering reference question	g research consu	
>	Oxford Total Circulation (Circulation increased in all areas except for physical reserves of continues to decrease (-39%) from 2007-2008)	27,987 irculation which	+22%
>	Reserves Direct (Decline accounted for by digitization of foreign language lab material earbuds as well as the possibility of an increase in Blackboard under the control of the control o		-12% ng free
>	Interlibrary Loan/Document Delivery (Increase due to increase of items borrowed (+78%) and articles	631 s supplied (+40%	+16% 5)
>	Books/Serials - Titles (Small increase despite increases in book/serial costs and without	66,421 Irawals)	+3.1%
>	Books/Serials Bound Volumes – Copies	92,681	+2.4%
>	SFX – eJournal Requests (Increase due to ease of directly linking to articles through disco	11,850 overE)	+42%
>	Webrelay – Databases (Decrease due to discoverE rollout which did not require users databases@Emory link).	6,806 to link on separa	-29% ite
>	Webcat – EUCLID (Decrease due to discoverE replacing most of EUCLID's function	51,133 ons).	-34%
>	Library Website Visits (homepage) (Increase due to improved visibility of library web page with direct pages to the library)	61,873 ct link from all co	+19% llege

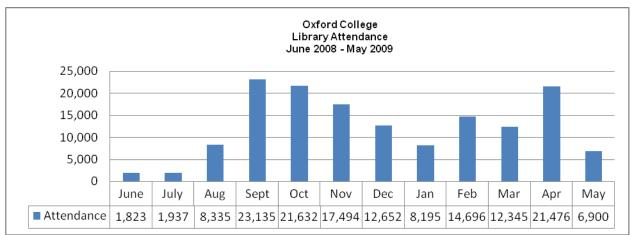
The Emory University Libraries' holdings include more than 3.5 million print and electronic volumes, 50,000-plus electronic journals, and internationally renowned special collections.

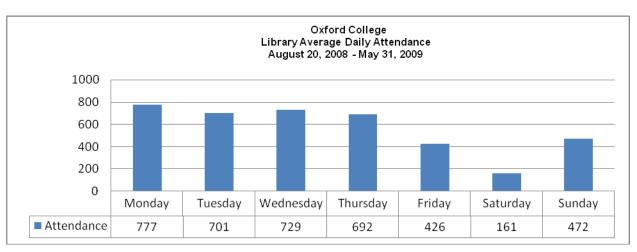
II. College Enrollment and Library Attendance



College Enrollment decreased by 6.10% from Fall 2008 to Spring 2009.

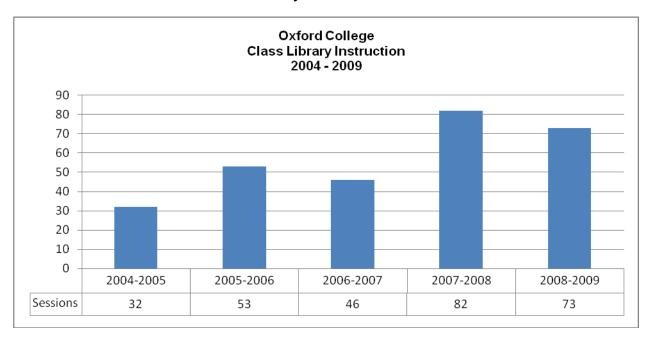


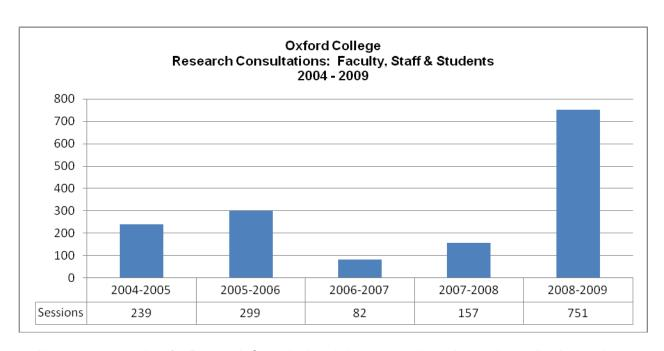




III. Instruction

Library Instruction Classes

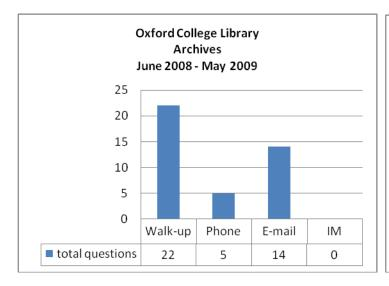


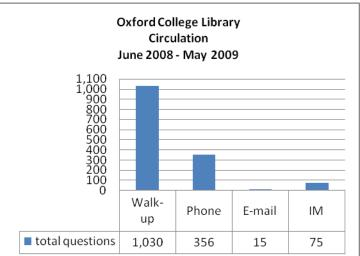


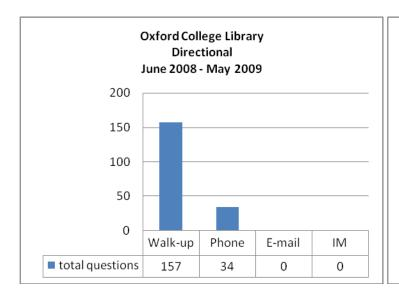
Note: 2006-2007 data for Research Consultations is inaccurate due to incomplete collection methods

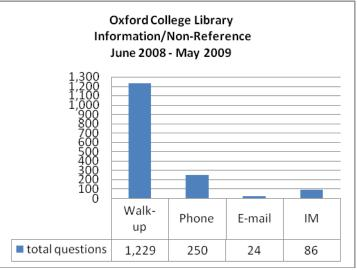
IV. Reference

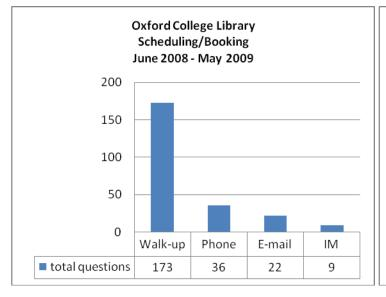
Reference Questions

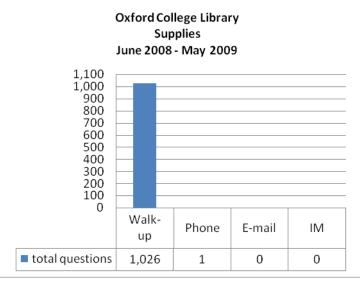




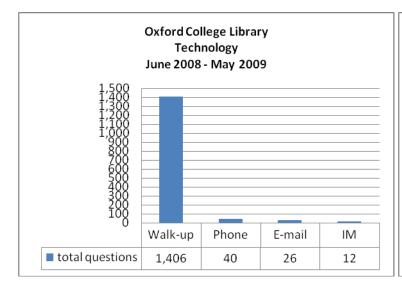


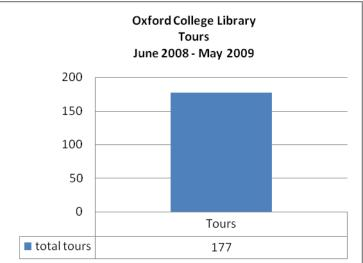






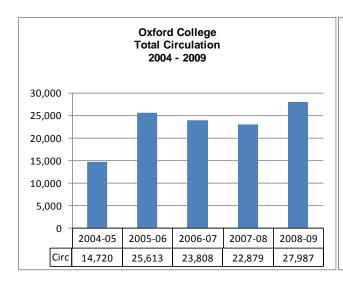
Reference Continued

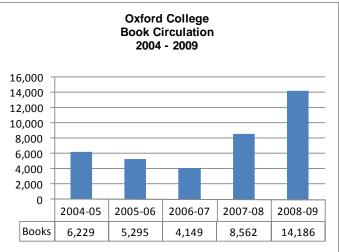


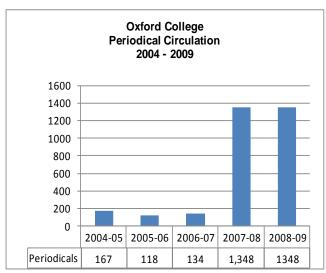


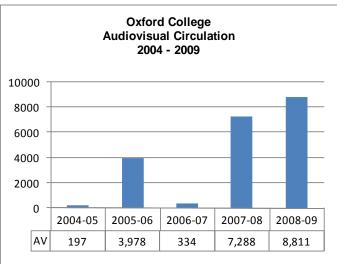
V. Circulation

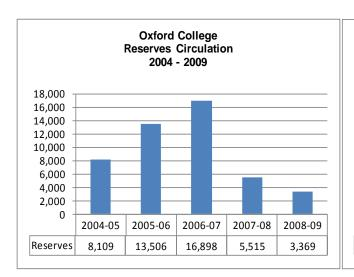
Oxford Materials

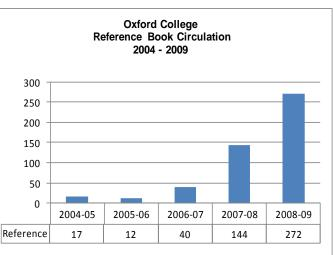












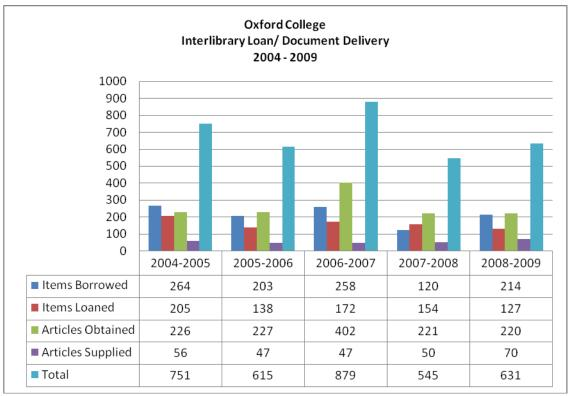
Circulation Continued

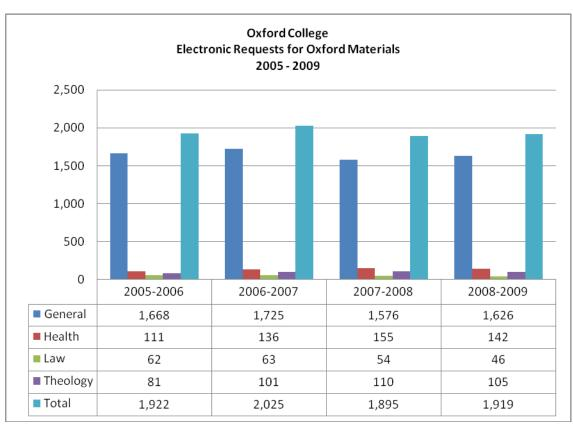
Circulation Activity Oxford Items Loaned to Emory

Oxford Items Loaned to Emory:							
-	2004-05	2005-06	2006-07	2007-08	2008-09		
General Libraries	1,789	1,789	1,533	1,391	3,678		
Health Sciences Library	95	118	114	160	200		
Law Library	53	62	57	40	58		
Theology Library	106	83	98	114	121		
TOTALS	2,043	2,052	1,802	1,705	4,057		

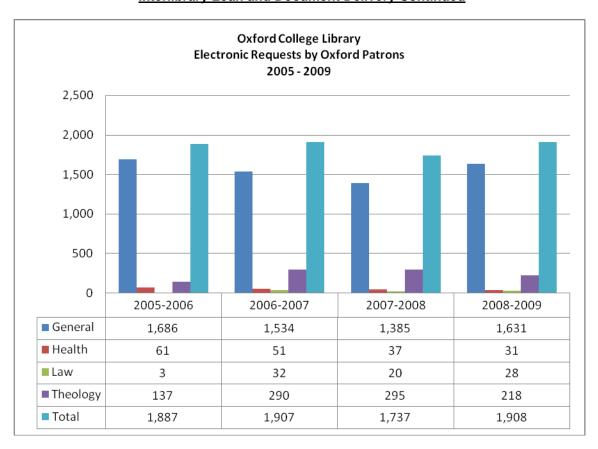
Emory Items Loaned to Oxford:							
-	2004-05	2005-06	2006-07	2007-08	2008-09		
General Libraries	2,620	2,939	2,443	2,701	3,070		
Health Sciences Library	90	71	60	59	53		
Law Library	22	9	40	21	24		
Theology Library	327	339	364	385	350		
TOTALS	3,059	3,358	2,907	3,166	3,497		

VI. Interlibrary Loan / Document Delivery / Atlanta-Oxford Requests Interlibrary Loan and Document Delivery





Interlibrary Loan and Document Delivery Continued



VII. Resources

	2006- 2007	Added	Withdrawn	2007- 2008	Added	Withdrawn	2008- 2009
Books and Serials Bound Volumes	2007	Audeu	withurawn	2008	Audeu	withurawii	2009
Copies (volumes)	88,250	2,148	426	90,547	2,239	105	92,681
Titles	62,737	1,897	254	64,380	2,128	87	66,421
Microforms							
Microfilm Reels	229	0	229	0	0	0	0
Other Microform Units	266	0	266	0	0	0	0
Total Microfilm Units (film, other)	495	0	495	0	0	0	0
Microfilm Titles	16	0	16	0	0	0	0
Manuscripts and Archives							
Linear Feet	139.5	5	0	144.5	3.5	0	148
Videocassettes	162	0	0	162	0	0	162
Cartographic Materials							
Physical Units	1	0	0	1	0	0	1
Sound Recordings							
Copies (physical units)	166	3	0	169	0	0	169
Titles	147	3	0	150	0	0	150
Motion Pictures and Video Recordings							
Copies (physical units)	519	572	0	1,091	266	5	1,352
Titles	400	439	0	839	232	3	1,068
Computer Files							
Copies (physical units)	19	3	0	22	0	0	22
Titles	11	3	0	14	0	0	14

VIII. Library Electronic Resources and Website

