I. Summary

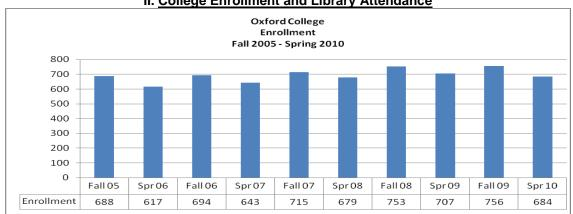
		2009-2010	<u>+/-%</u>
>	Library Attendance	151,254	+.41%
>	Library Class Instruction	112	+35%
>	Research Consultations	1,122	+33%
>	Ask Desk Questions	11,523	+84%
>	Oxford Total Circulation (Circulation increased in all areas except reference books white many reference books into the main circulating collection)	38,638 ich is due in p	+28% part to moving
>	Reserves Direct	2,217	-13%

- Reserves Direct 2,217 -13% (Decline due to items over the fair use guidelines which contributed to an increase in physical reserves circulation +42% over previous year)
- ➤ Interlibrary Loan/Document Delivery 677 +7% (Increase due to increase of items borrowed (+12%), items loaned (+21), and articles obtained (+6)
- ➤ Books/Serials Bound Volumes Titles 67,176 +1% (Small increase due to withdrawal of reference and 125 periodical titles (-35% from previous year)
- ➤ Books/Serials Bound Volumes Copies 88,911 -4% (Decrease due to withdrawal of reference and 125 periodical titles (-35% from previous year)
- Digital Library Traffic

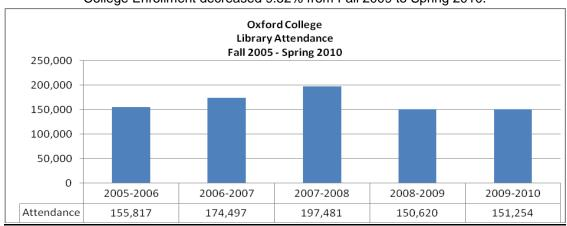
 (Digital traffic to the library is comparable to physical attendance)
- IM and Text Message Traffic 1,509 +516% (Significant increase in IM and Text message traffic due to expanded service hours, new media, and outreach efforts)
- Webcat EUCLID 36,280 -29% (Decrease due to Oxford library teaching students to use discoverE to find items in the Emory Libraries – this bypasses EUCLID unless an Atlanta Oxford request is initiated or patron wants to see more information about the item)
- Library Website Pageviews (homepage) 45,306 -27% (Total visits to the library's main page decreased, but visits to all library pages increased. Redundant URL's for library homepage make this difficult to count.)

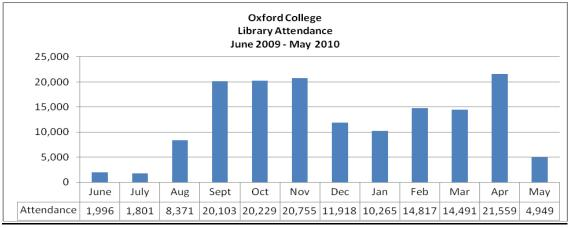
The Emory University Library holdings include more than 3.5 million print and electronic volumes, 60,000-plus electronic journals, and internationally renowned special collections.

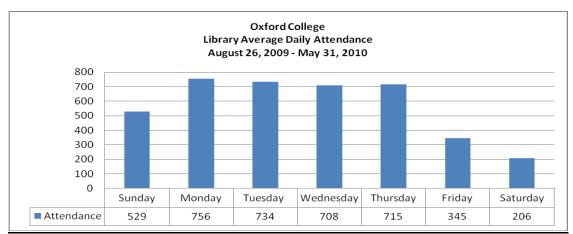
II. College Enrollment and Library Attendance



College Enrollment decreased 9.52% from Fall 2009 to Spring 2010.

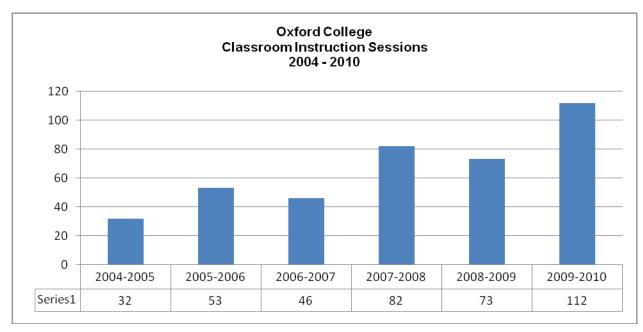


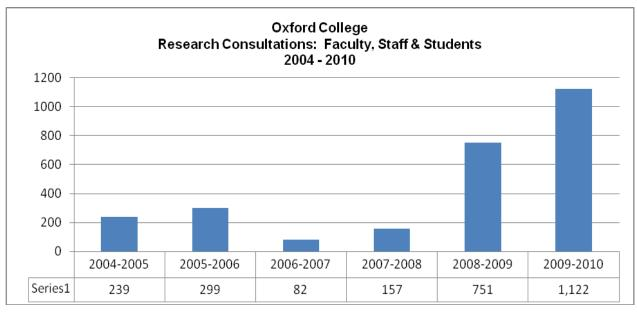




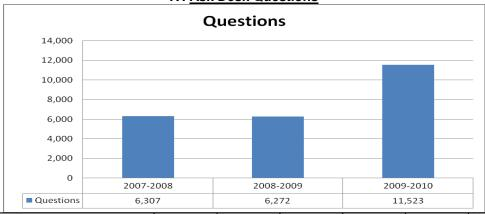
III. Instruction

Library Instruction Classes



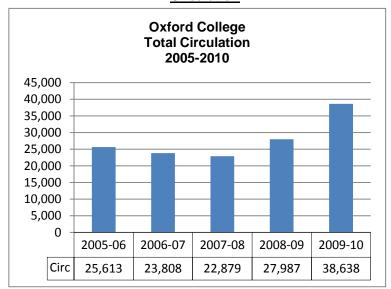


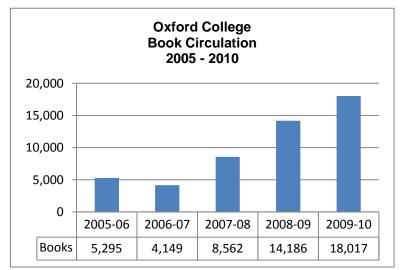
IV. Ask Desk Questions

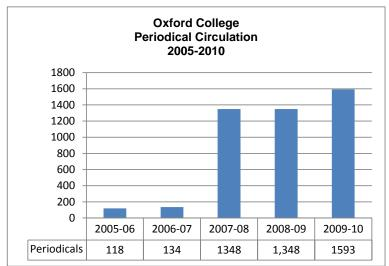


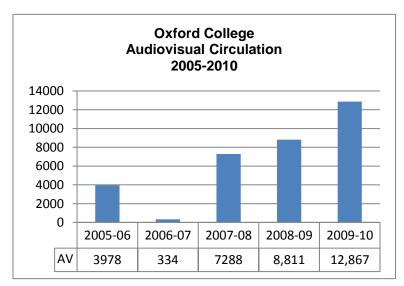
	-					
AY 2009-2010						
	Walk-up	Phone	E-mail	IM	Text	Total
Technology						
AV	167	20	11	3	0	201
Computer Assistance	344	36	11	4	0	395
Emory Card	136	5	2	1	0	144
Faxing	193	4	0	10	0	207
Other	4	0	0	0	0	4
Pay for Print	479	2	2	1	0	484
Printers/Copiers	599	11	1	4	0	615
Scanning	58	4	0	0	0	62
Archives	28	13	9	0	0	50
Circulation	1,191	1,094	46	851	40	3,222
Directional	376	85	2	11	0	474
Information/Non-Reference	1,029	306	41	150	0	1,526
Other	286	52	37	23	0	398
Reserves	378	632	33	306	2	1,351
Scheduling/Booking	170	52	18	26	0	266
Supplies	1,675	15	2	9	0	1,701
Tours	152	0	0	0	0	152
Visitors	271	0	0	0	0	271
<u>Total</u>						11,523

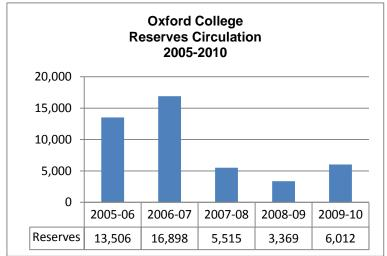
V. Circulation

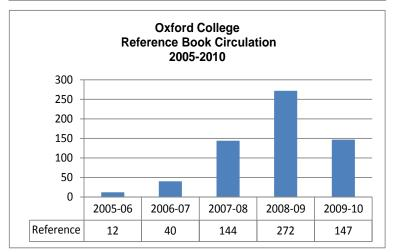




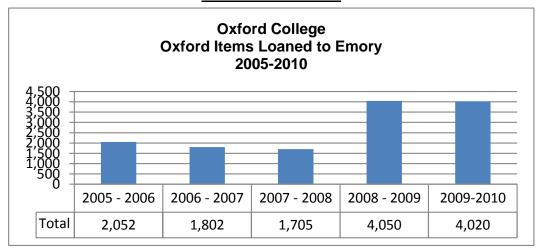






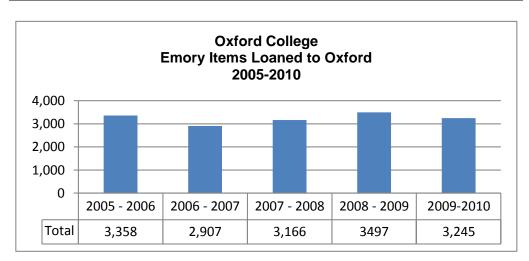


Circulation Continued



Oxford Items Loaned to Emory

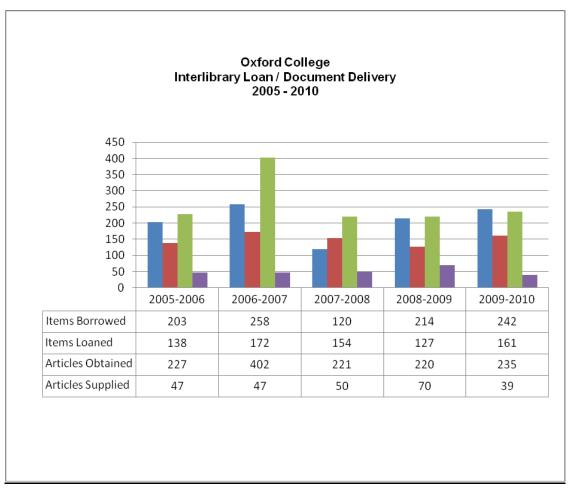
Oxford feeling Louised to Emory												
Library	June	July	Aug	Sept	Oct	Nov	Dec	Jan	Feb	Mar	Apr	May
General	244	248	207	327	348	387	324	232	345	356	394	273
Health Science	15	6	9	9	15	14	12	7	10	7	6	7
Law	10	3	8	5	11	3	3	0	6	4	4	25
Theology	5	8	9	33	8	8	9	6	13	16	12	9
Total	274	265	233	374	382	412	348	245	374	383	416	314

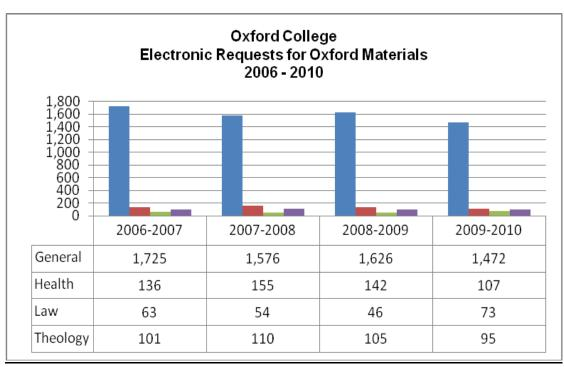


Emory Items Loaned to Oxford

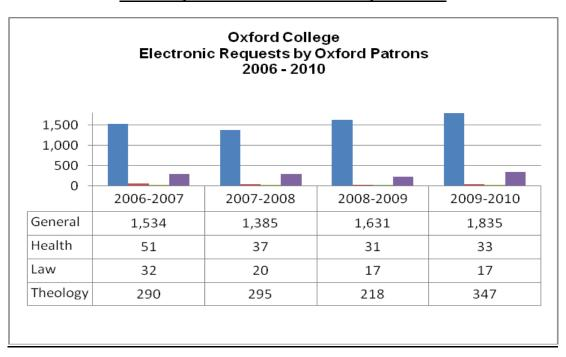
Timory recinio Econica to Children												
Library	June	July	Aug	Sept	Oct	Nov	Dec	Jan	Feb	Mar	Apr	May
General	71	108	43	133	291	592	137	70	237	449	516	95
Health Science	0	3	0	1	0	8	1	2	2	8	3	0
Law	6	1	0	0	3	3	2	0	1	2	5	0
Theology	5	0	17	4	102	155	21	5	25	66	43	9
Total	82	112	60	138	396	758	161	77	265	525	567	104

VI. <u>Interlibrary Loan/ Document Delivery/ Atlanta-Oxford Requests</u> Interlibrary Loan and Document Delivery





Interlibrary Loan and Document Delivery Continued



VII. Resources

	2007-			2008-			2009-
	2008	Added	Withdrawn	2009	Added	Withdrawn	2010
Books and Serials Bound Volumes							
Copies (volumes)	90,547	2,239	105	92,681	1,939	5,709	88,911
Titles	64,380	2,128	87	66,421	1,703	948	67,176
Microforms							
Microfilm Reels	0	0	0	0	0	0	0
Other Microform Units	0	0	0	0	0	0	0
Total Microfilm Units (film, other)	0	0	0	0	0	0	0
Microfilm Titles	0	0	0	0	0	0	0
Manuscripts and Archives							
Linear Feet	144.5	3.5	0	148	0	0	148
Videocassettes	162	0	0	162	0	0	162
Cartographic Materials							
Physical Units	1	0	0	1	0	0	1
Sound Recordings							
Copies (physical units)	169	0	0	169	2	0	171
Titles	150	0	0	150	2	0	152
Motion Pictures and Video Recordings							
Copies (physical units)	1,091	266	5	1,352	285	0	1,637
Titles	839	232	3	1,068	150	0	1,218
Computer Files							
Copies (physical units)	22	0	0	22	0	0	22
Titles	14	0	0	14	0	0	14

VIII. <u>Library Electronic Resources and Website</u>

